University of Wisconsin-Whitewater Off-Cycle HERI Faculty Survey 2023-2024 Results

Full-Time Undergraduate Teaching Faculty

University of Wisconsin-Whitewater N=235

4yr Colleges N=777

THE FACULTY EXPERIENCE

Results from the HERI Faculty Survey highlight key areas of faculty's engagement in teaching, research, and service activities.

The survey also touches on faculty's level of stress, satisfaction with their institution, and perspectives for undergraduate education.

Table of Contents

Demographics

Gender & Race/Ethnicity

Academic Department

Teaching Practices

Student-Centered Pedagogy

Habits of Mind

Technology in the Classroom

Types of Courses Taught

<u>Percent Teaching Three or More Courses This Term, by</u>
Rank

Research Activities

Scholarly Productivity

Foci of Faculty Research

Faculty Collaboration With Undergraduates

Faculty Satisfaction

Workplace Satisfaction

Satisfaction With Compensation

Satisfaction With Pay Equity and Family Flexibility

Satisfaction With Relative Equity of Salary and Job Benefits, by Race/Ethnicity

Overall Satisfaction

Sources of Faculty Stress

Career-Related Stress

Stress Due to Discrimination, by Gender

Stress Due to Discrimination, by

Race/Ethnicity

Additional Sources of Stress

Sources of Stress Due to the COVID-19
Pandemic

Faculty Perspectives on Campus Climate

<u>Institutional Priority: Commitment to</u>
Diversity

<u>Perspectives on Campus Climate for</u> <u>Diversity</u>

Institutional Priority: Civic Engagement

Institutional Priority: Increasing Prestige

Perspectives on Campus and Departmental Climate

Perspectives on Shared Governance

Commitment to the Institution

HERI Faculty Survey 2023-2024



A Note About HERI Constructs

We use the CIRP constructs throughout this PowerPoint to help summarize important information about your faculty from the HERI Faculty Survey.

Constructs

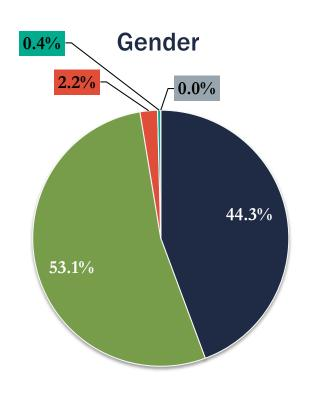
Constructs tap into key features of the faculty experience by aggregating questions from the HERI Faculty Survey. These faculty traits and institutional practices contribute to faculty's research productivity, overall satisfaction, and engagement with students in the classroom.



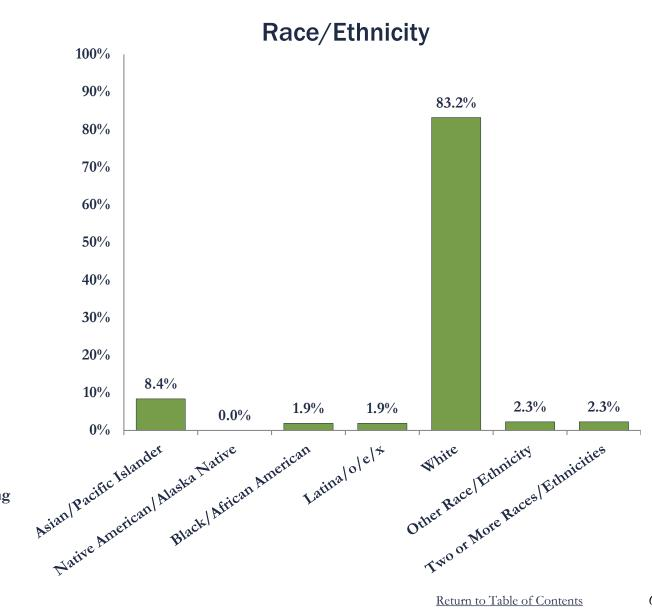
Demographics

HERI

Demographics



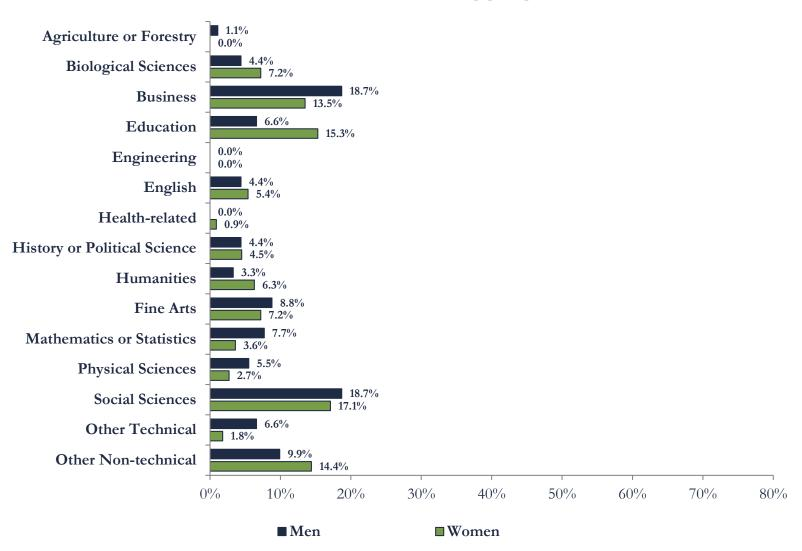
- Man
- Woman
- Non-binary
- Genderqueer/Gender non-conforming
- Not listed





Demographics

Academic Department (Aggregated)



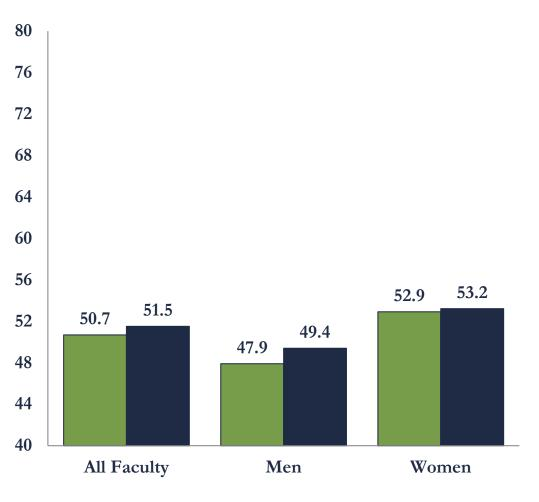


Teaching Practices



Student-Centered Pedagogy

Student-Centered Pedagogy measures the extent to which faculty use student-centered teaching and evaluation methods in their courses.



Construct Items

- Student presentations
- Student evaluations of each others' work
- Class discussions
- Cooperative learning (small groups)
- Experiential learning/Field studies
- Group projects
- Reflective writing/Journaling
- Student inquiry to drive learning

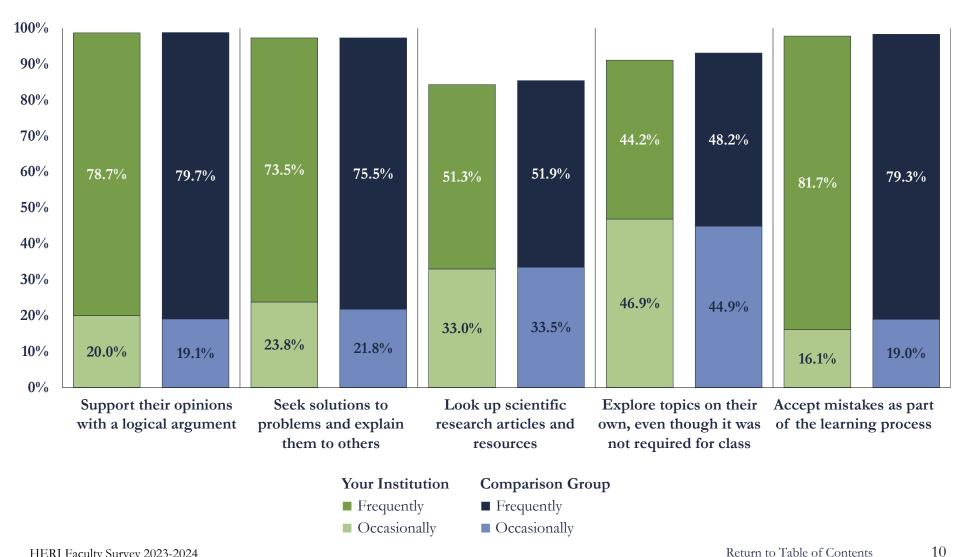
9

■ Your Institution ■ Comparison Group



Habits of Mind

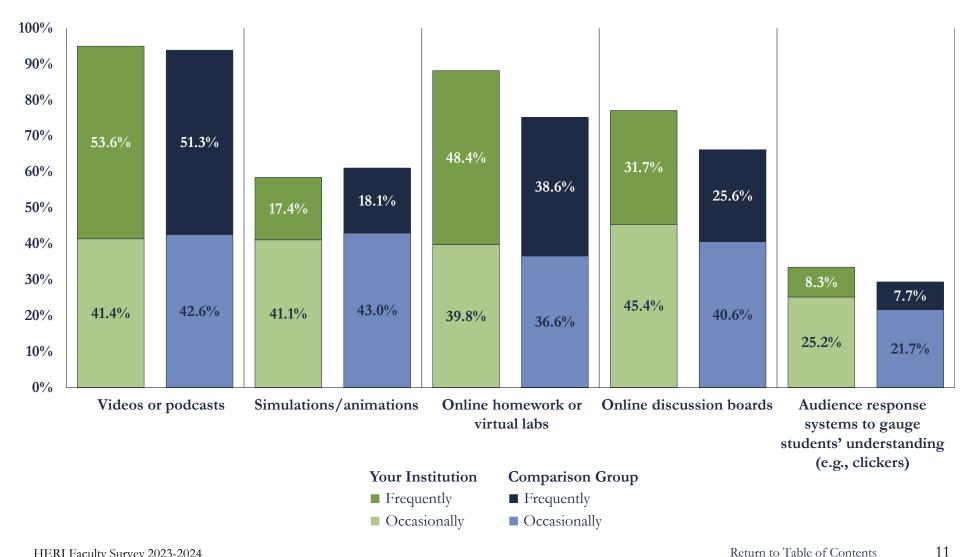
These items measure the extent to which faculty structure courses to develop habits of mind for lifelong learning in students.





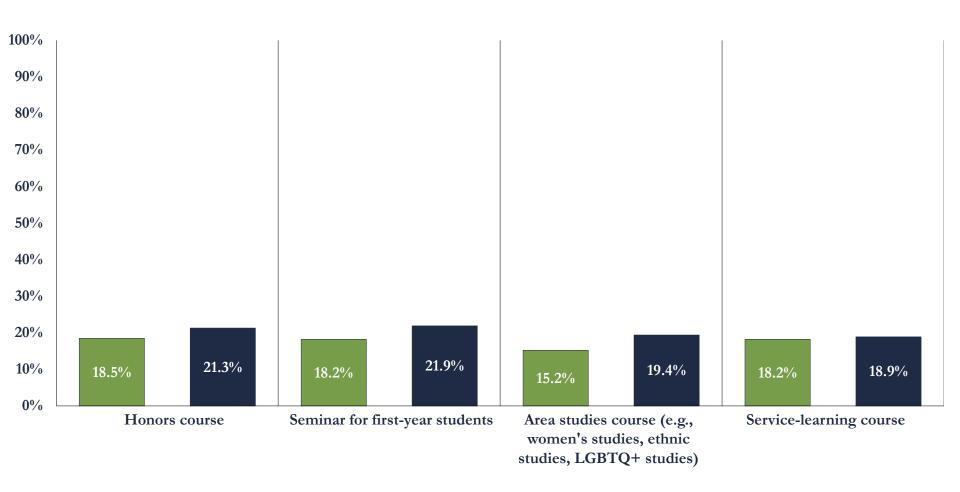
Technology in the Classroom

Classrooms are becoming more technologically advanced, and faculty increasingly utilize new technologies to engage students.





Types of Courses Taught During the Past Three Years

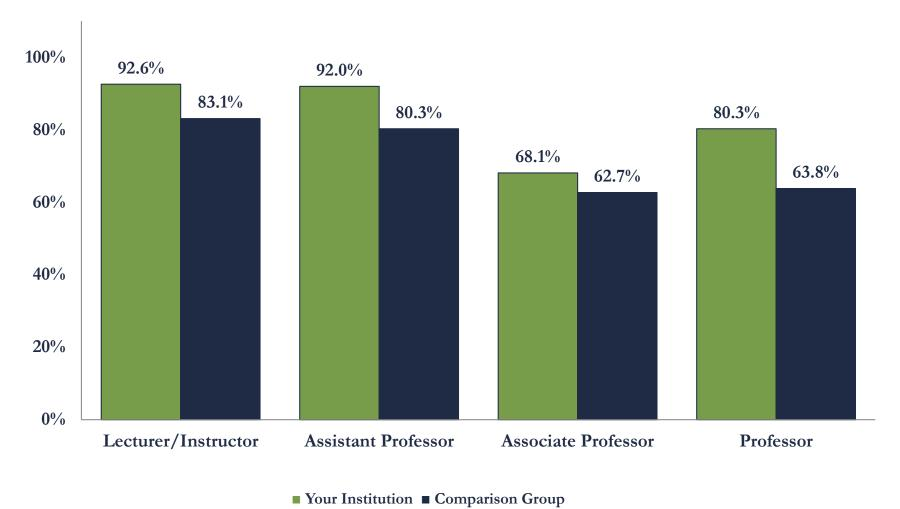


■ Your Institution ■ Comparison Group

12



Percent Teaching Three or More Courses This Term, by Rank



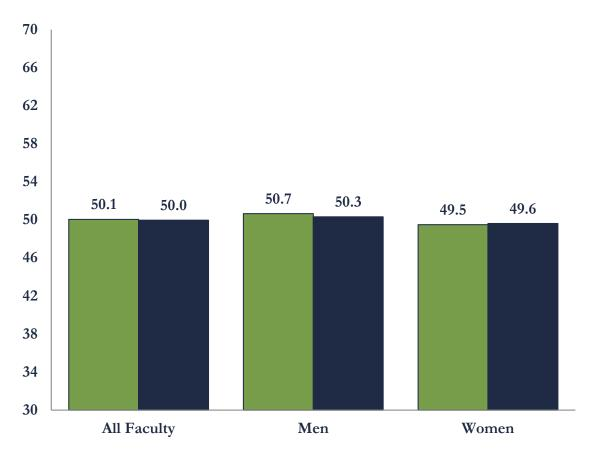


Research Activities



Scholarly Productivity

Scholarly Productivity is a unified measure of the scholarly activity of faculty



Construct Items

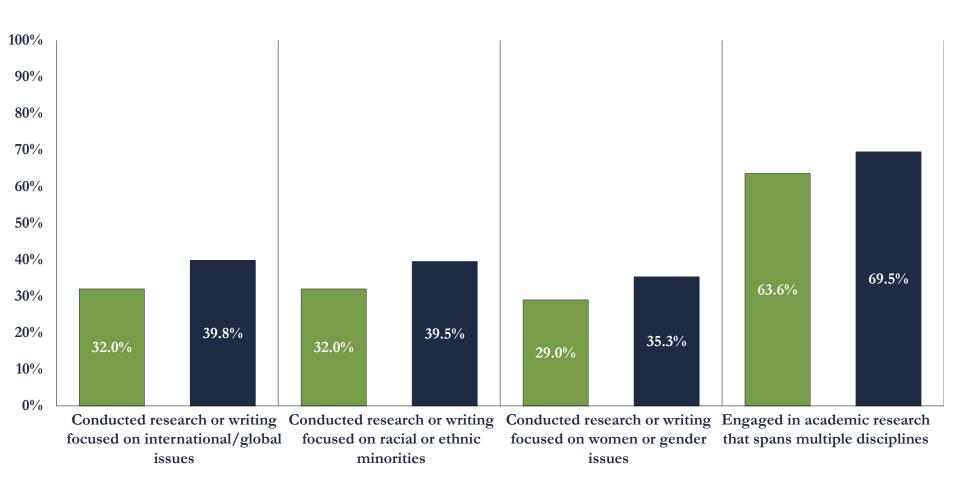
- Articles in academic and professional journals
- Chapters in edited volumes
- Professional writings published or accepted for publication in the last three years

15

■ Your Institution ■ Comparison Group



Foci of Faculty Research



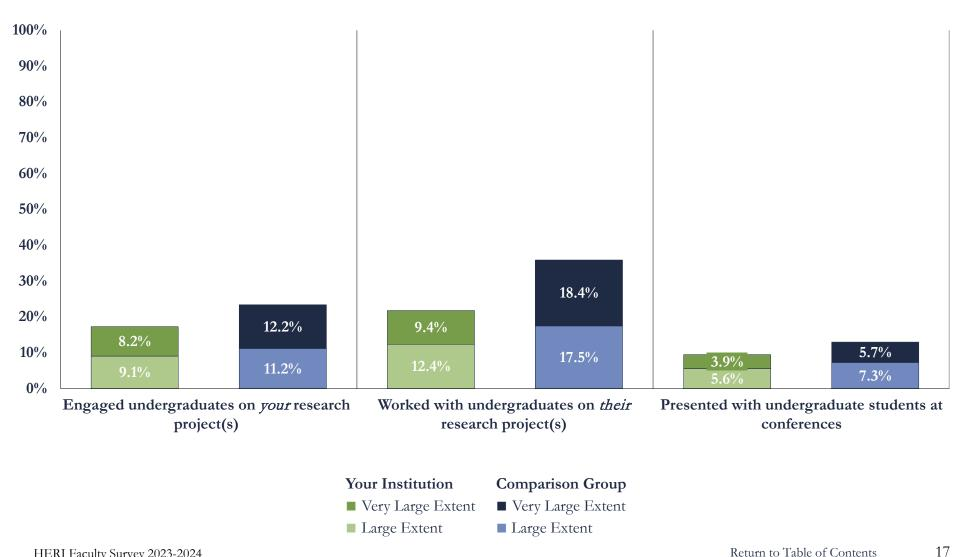
■ Your Institution ■ Comparison Group

16

HERI

Faculty Collaboration With Undergraduates

With undergraduate research becoming a priority at many campuses, faculty are increasingly being asked to work with undergraduates on research projects.

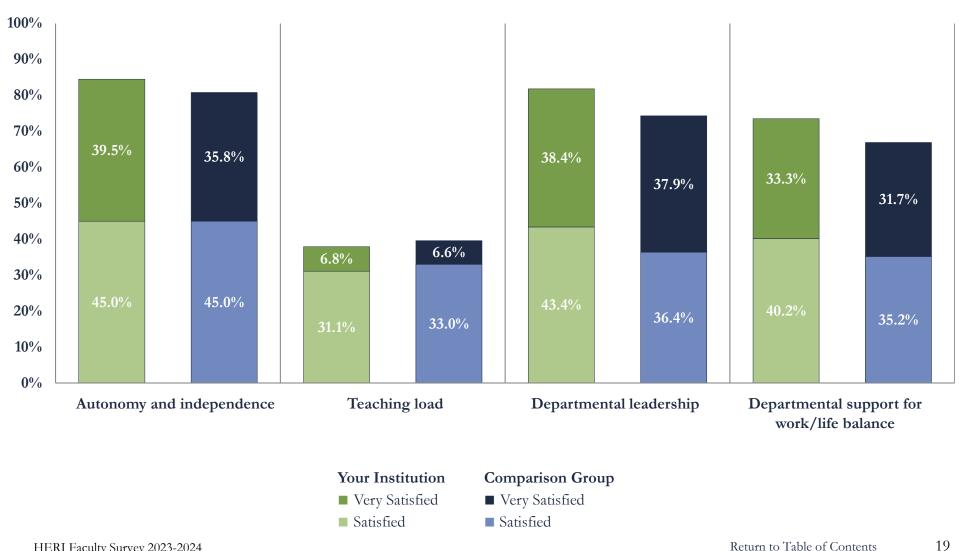




Faculty Satisfaction

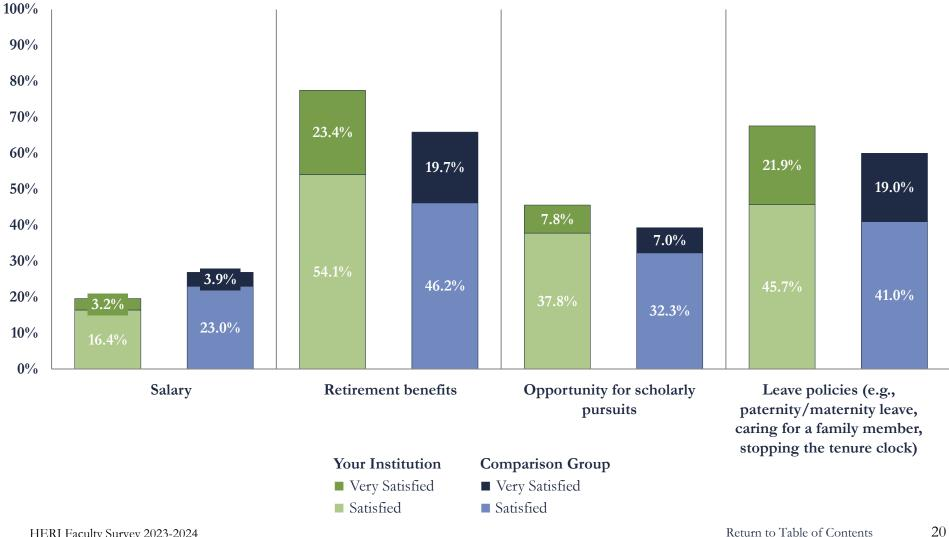


Workplace Satisfaction



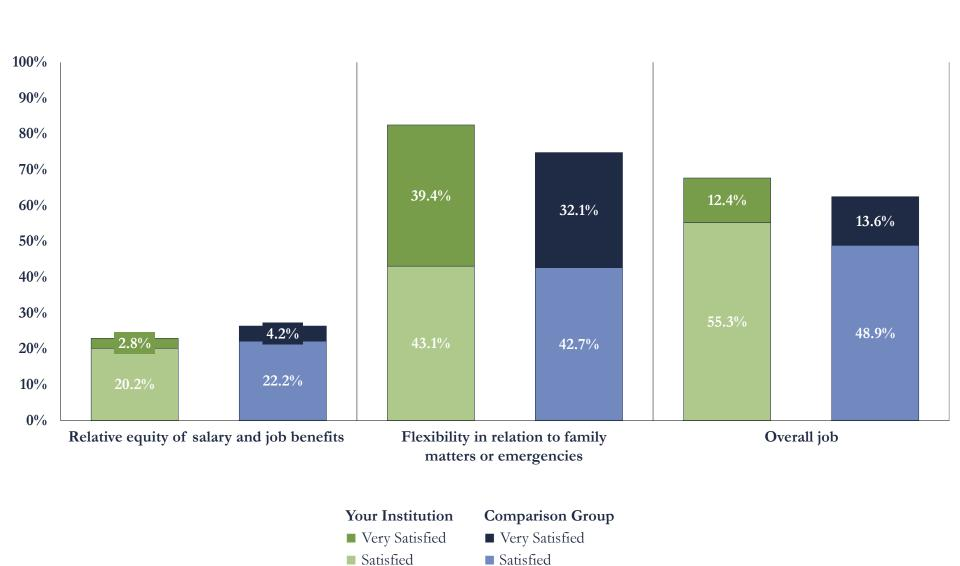


Satisfaction With Compensation





Satisfaction With Pay Equity and Family Flexibility





Satisfaction With Relative Equity of Salary and Job Benefits, by Race/Ethnicity

Race	Your Institution	Comparison Group
Native American/Alaska Native		
Very Satisfied	_	-
Satisfied	-	-
Asian/Pacific Islander		
Very Satisfied	5.6%	6.8%
Satisfied	16.7%	22.0%
Black/African American		
Very Satisfied	-	0.0%
Satisfied	_	31.3%
Latina/o/e/x		
Very Satisfied	-	3.8%
Satisfied	_	38.5%
White		
Very Satisfied	1.7%	3.8%
Satisfied	20.5%	21.6%
Other Race/Ethnicity		
Very Satisfied	0.0%	8.3%
Satisfied	20.0%	8.3%
Two or more Races/Ethnicities		
Very Satisfied	0.0%	4.3%
Satisfied	20.0%	34.8%

HERI Faculty Survey 2023-2024

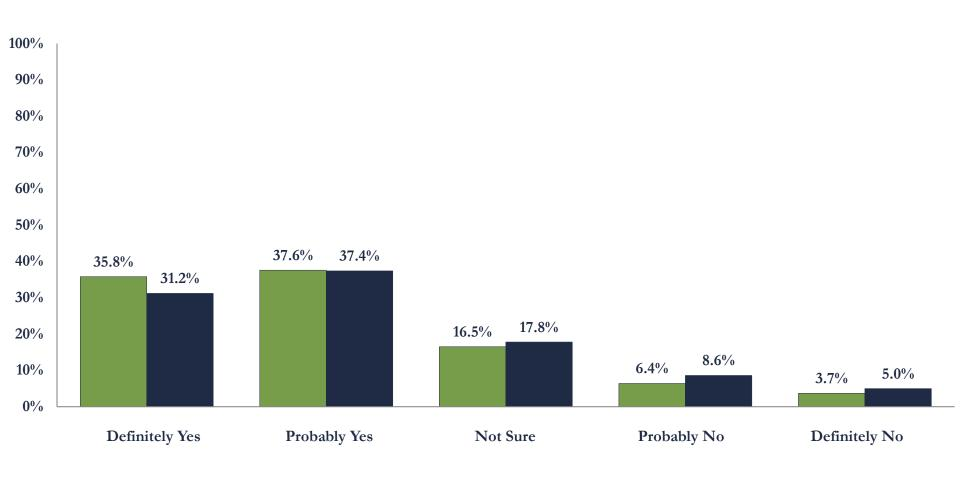
Return to Table of Contents

22



Overall Satisfaction

"If given the choice, would you still come to this institution?"



■ Your Institution ■ Comparison Group

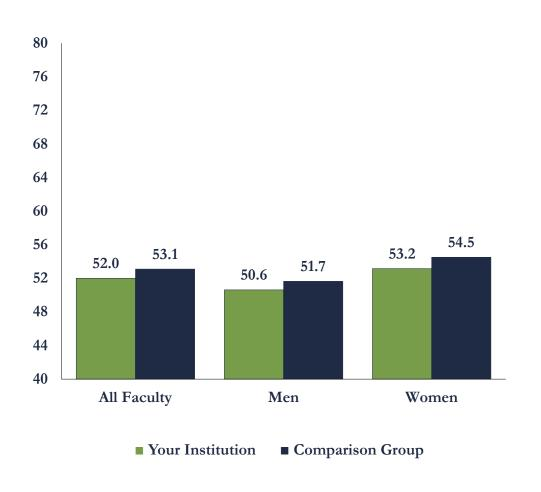


Sources of Faculty Stress



Career-Related Stress

Career-Related Stress measures the amount of stress faculty experience related to their career.



Construct Items

- Committee work
- Students
- Research or publishing demands
- Institutional procedures and "red tape"
- Teaching load
- Lack of personal time
- Self-imposed high expectations



Stress Due to Discrimination, by Gender



HERI Faculty Survey 2023-2024 Return to Table of Contents 26

■ Somewhat

■ Somewhat



Stress Due to Discrimination, by Race/Ethnicity

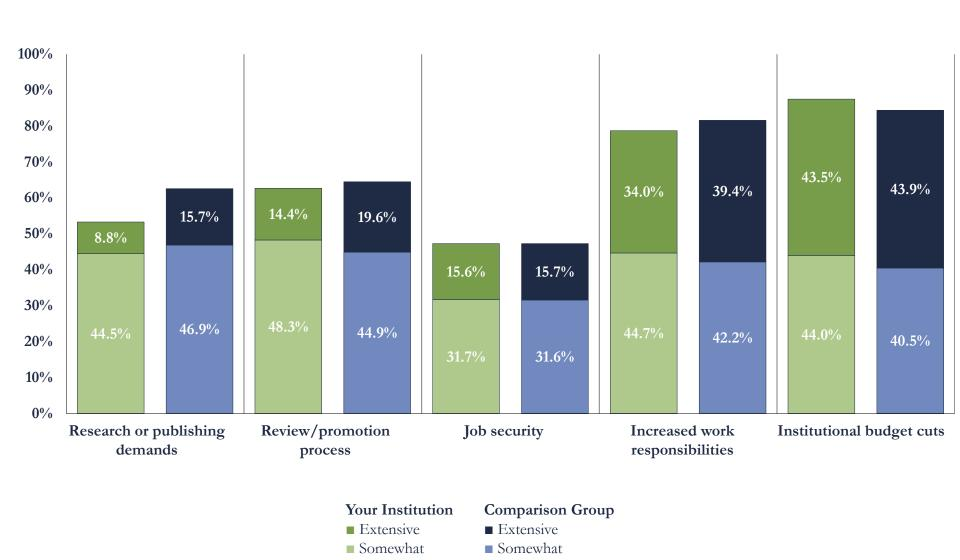
Race	Your Institution	Comp Group
Native American/Alaska Native		
Extensive	_	_
Somewhat	_	_
Asian/Pacific Islander		
Extensive	17.6%	18.2%
Somewhat	29.4%	34.5%
Black/African American		
Extensive	_	13.3%
Somewhat	_	46.7%
Latina/o/e/x		
Extensive	_	12.0%
Somewhat	-	40.0%
White		
Extensive	7.6%	7.9%
Somewhat	27.4%	28.3%
Other Race/Ethnicity		
Extensive	40.0%	25.0%
Somewhat	20.0%	41.7%
Two or more Races/Ethnicities		
Extensive	_	13.6%
Somewhat	_	31.8%

HERI Faculty Survey 2023-2024 Return to Table of Contents

27

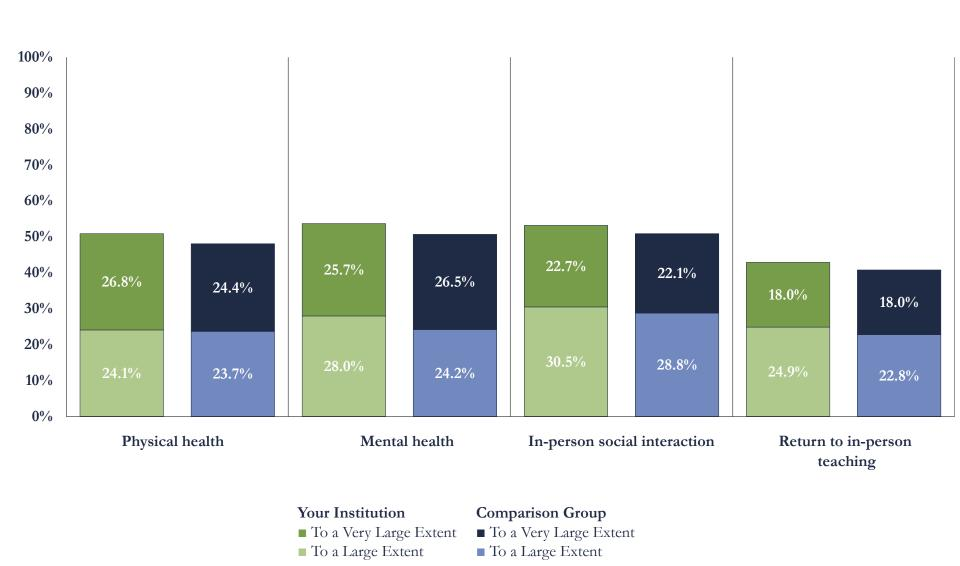


Additional Sources of Stress





Sources of Stress Due to the COVID-19 Pandemic

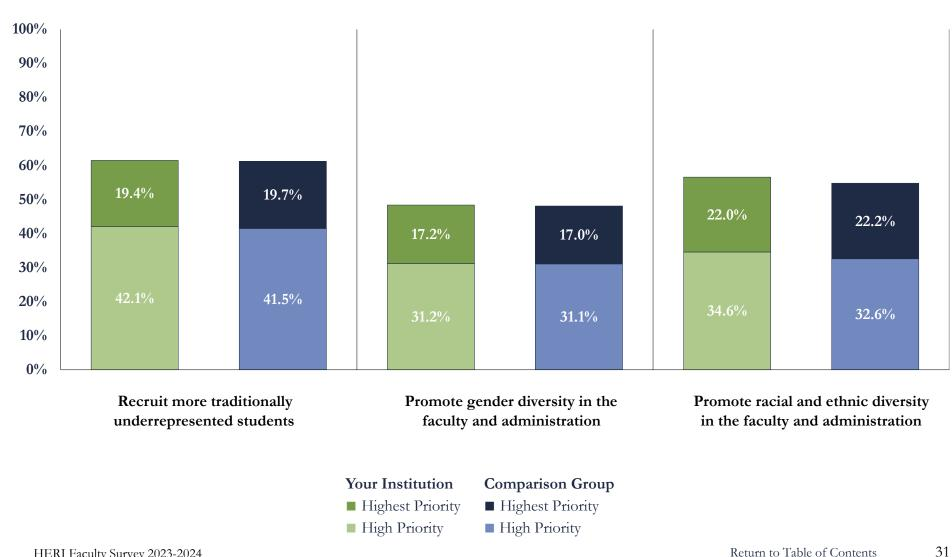




Faculty Perspectives on Campus Climate

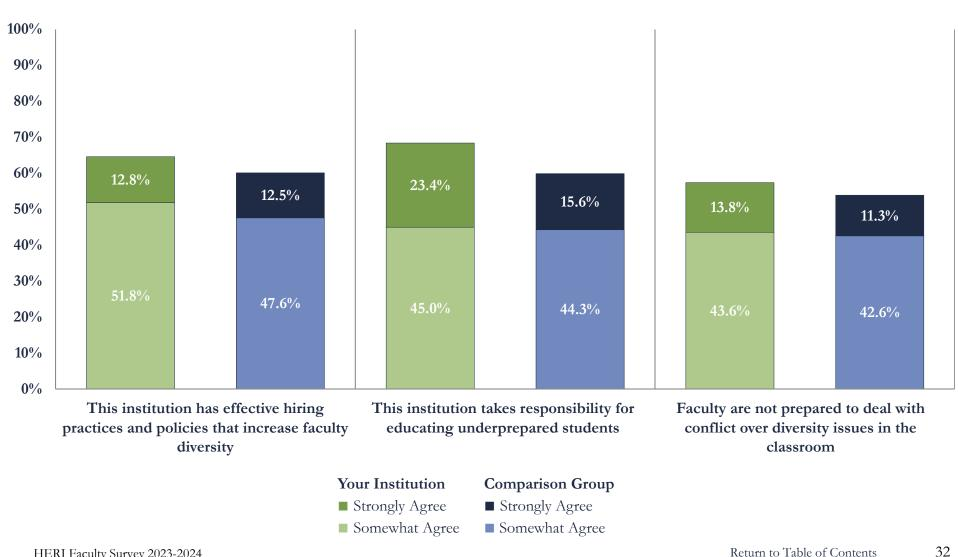


Institutional Priority: Commitment to Diversity





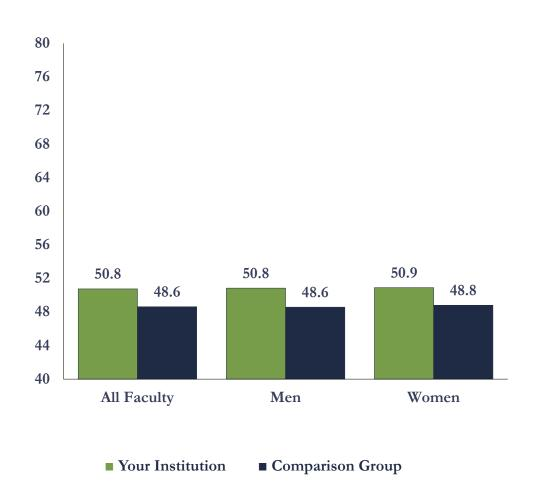
Perspectives on Campus Climate for Diversity





Institutional Priority: Civic Engagement

Civic Engagement measures the extent to which faculty believe their institution is committed to facilitating civic engagement among students and faculty.



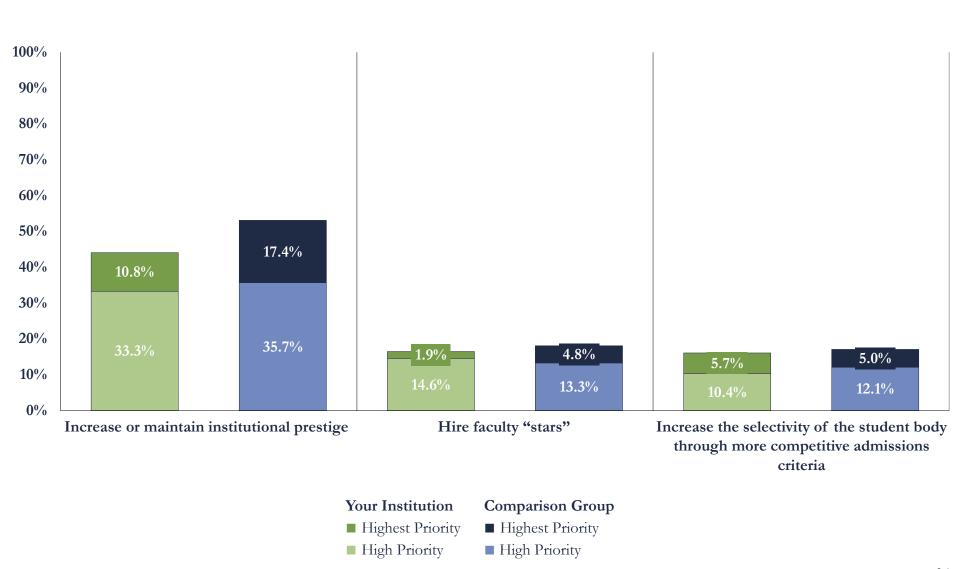
Construct Items

- Facilitate student involvement in community service
- Provide resources for faculty to engage in community-based teaching or research
- Create and sustain partnerships with surrounding communities

33

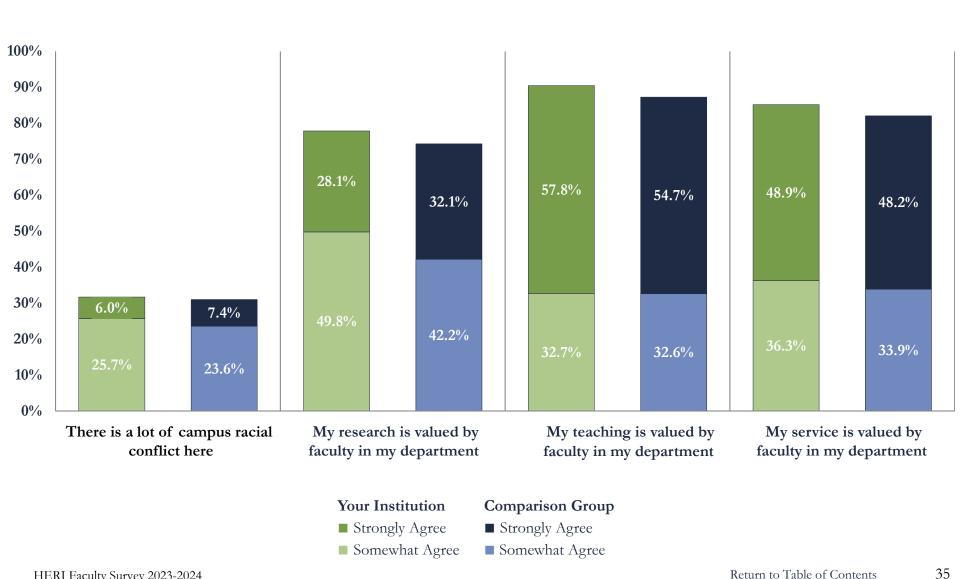


Institutional Priority: Increasing Prestige



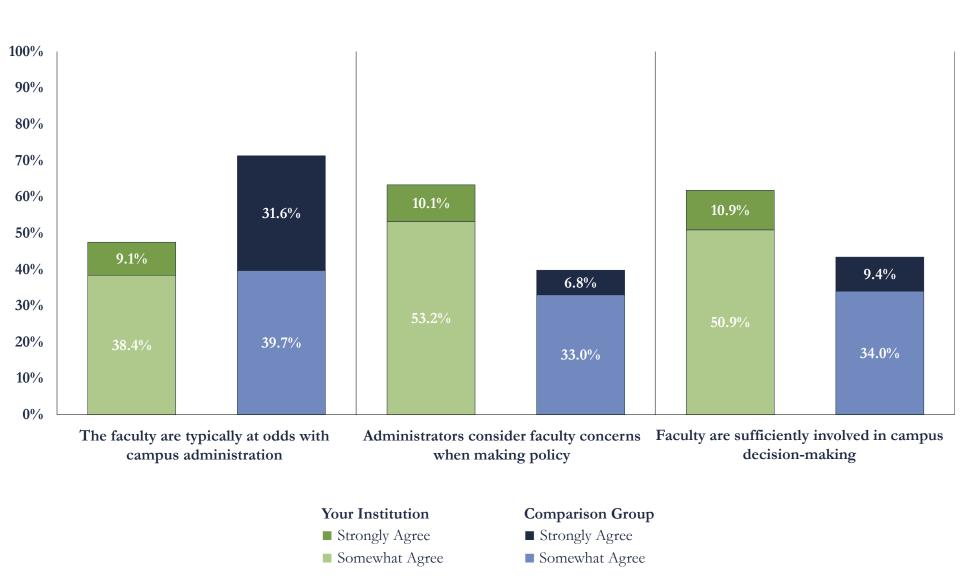


Perspectives on Campus and Departmental Climate





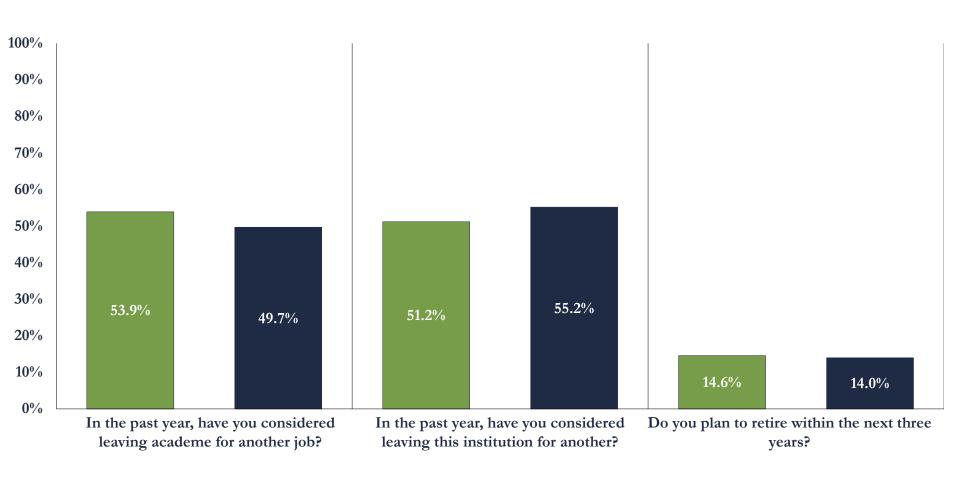
Perspectives on Shared Governance





Commitment to the Institution

Percentage of respondents who replied "Yes"



■ Your Institution ■ Comparison Group

37



The more you get to know your faculty, the better you can understand their needs.

For more information about HERI/CIRP Surveys

The Freshman Survey
Your First College Year Survey
Diverse Learning Environments Survey
College Senior Survey
The Faculty Survey
Staff Climate Survey

Please contact: heri@ucla.edu (310) 825-1925 www.heri.ucla.edu

38